

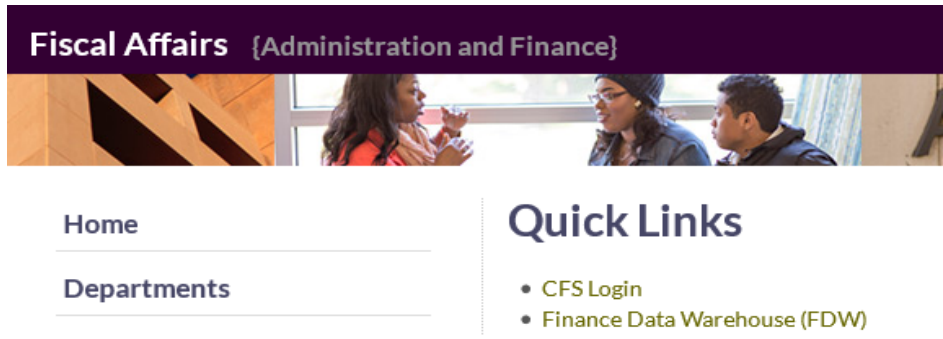


CFS 9.2 MP 3.0 - PeopleSoft Navigation Basic Guide

Step I: CFS 9.2 MP 3.0 - Navigation

Click on the following Link to get to the Single Sign-On page:

fiscaff.sfsu.edu/content/quick-links



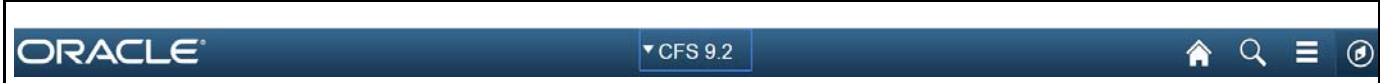
SF State Global Login


Login to SF State Gateway with your San Francisco State ID and gain seamless access to multiple online systems and applications.

Are you having trouble accessing Human Resources and Campus Solutions, Faculty Center or Student Center?

Form with input fields for SF State ID or E-mail, SF State Password, and a Login button.

Step II: Once in CFS PeopleSoft, you will see the following:



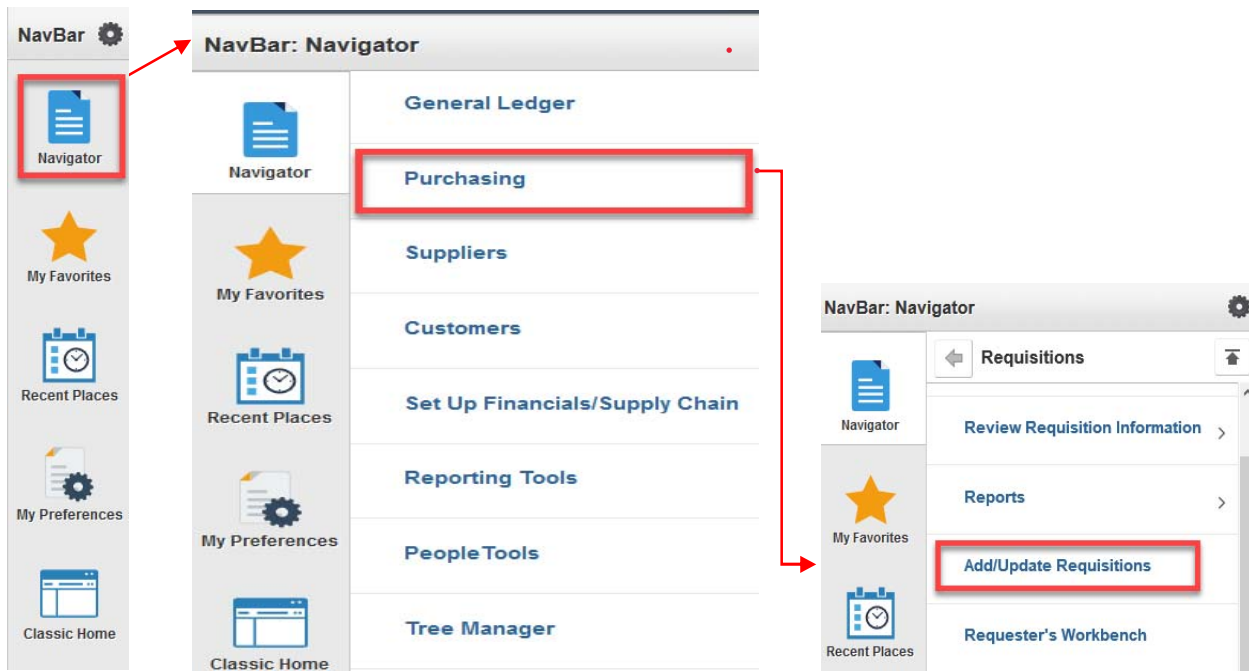
1. **NavBar Icon:** Select  to begin your navigation. This replaces the Main Menu in the prior version.

2. The **NavBar** will display the following:



3. To access your menu options select either the **Navigator** or **My Favorites Icon**.

a. **Navigator:** From the NavBar, select the Navigator icon and then select the desired folder until you reach your desired page.



OR

b. **My Favorites:** From the NavBar, select the My Favorites icon and then select the desired page.

